

# **Novant Health Mint Hill Medical Center**

Community Health Needs Assessment Mecklenburg County, North Carolina 2020-2022

Approved by the Novant Health Southern Piedmont Region Board of Directors on Thurs., Oct. 15 2020

# **Table of Contents**

ı.	Int	roduction	
	a)	Organizational overview	3
	b)	Our defined community	4
		i) Primary Service Area	4
		ii) Secondary Service Area	5
		iii) Mecklenburg County Population: Demographics	7
		iv) Mecklenburg County Population: Health Indicators	8
		v) Mecklenburg County Population: Social Indicators	9
II.	Ass	sessment process	
	a)	Collaborative community partners	12
	b)	Solicitation	12
	c)	Data collection and analysis	13
III.	Ide	ntifying and Prioritizing Health Needs	
	a)	Identified Significant Health Needs	15
	b)	Analysis and Prioritization	16
V.	Ad	dressing needs	18
V.	Ap	pendix A: Primary & secondary working group – represented agencies	20

#### I. Introduction

Novant Health Mint Hill Medical Center, in partnership with the Mecklenburg County Health Department and other community partners established a community health needs assessment in 2019 to identify the most pressing health needs in our community. Novant Health Mint Hill Medical Center will enhance the community's health by offering health and wellness programming, clinical services and financial support in response to the specific health needs identified.

#### a) Organization Overview

Novant Health Mint Hill Medical Center is an integral part of the Novant Health system (collectively known as "Novant Health"). Novant Health is a non-profit integrated health care system of 15 medical centers and a medical group with over 605 clinic locations. Other facilities and programs include outpatient surgery and diagnostic centers, charitable foundations, rehabilitation programs, and community health outreach programs. Novant Health and its affiliates serve their communities with programs including health education, home health care, prenatal clinics, community clinics and immunization services. Novant Health's over 29,000 employees and 1,600 physician partners' care for patients and communities in North Carolina, South Carolina, and Virginia.

#### Mission

Novant Health exists to improve the health of our communities, one person at a time.

Our employees and physician partners strive every day to bring our mission, vision and values to life. We demonstrate this commitment to our patients in many different ways. Our organization:

- Maintains an active community health outreach program.
- Demonstrates superior outcomes for many health conditions as indicated by our state and national quality scores.
- Creates innovative programs that address important health issues, with many of our programs and services being recognized nationally.
- Believes in its role as a socially responsible organization, working with community agencies and organizations to make our communities better places to live and work.

**Novant Health Mint Hill Medical Center (NHMHMC)** is located in Charlotte, North Carolina, and opened in 2018. It serves as a regional facility with the latest in diagnostic and treatment services. The 46 bed hospital provides emergency services, (including pediatric emergency care), inpatient and outpatient surgery, comprehensive diagnostic and imaging – including CT scan, MRI, X-Ray, ultrasound, mammography and nuclear medicine, and transitional care and infusion outpatient services.

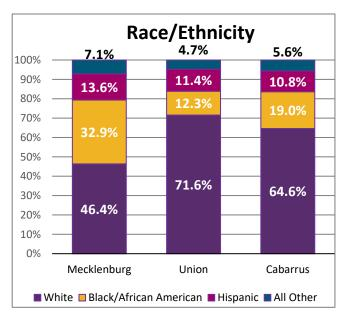
## b) Our Defined Community

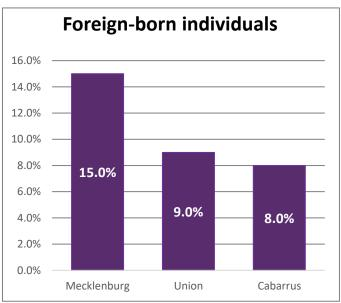
### **Primary Service Area**

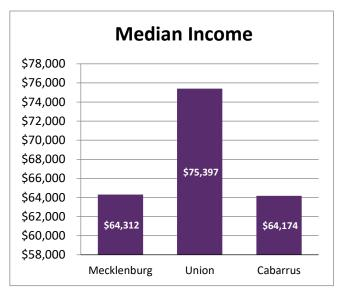
The Primary Service Area for Novant Health Mint Hill Medical Center is defined by the zip codes that represent 75% of the hospital's in-patient population as outlined below:

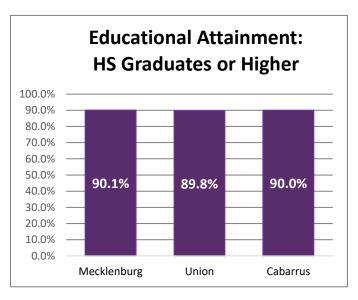
Zip Code	City	County	Zip Code	City	County
28025	Concord	Cabarrus	28110	Monroe	Union
28079	Indian Trail	Union	28215	Charlotte	Mecklenburg
28105	Matthews	Mecklenburg	28212	Charlotte	Mecklenburg
28107	Midland	Mecklenburg	28227	Charlotte	Mecklenburg

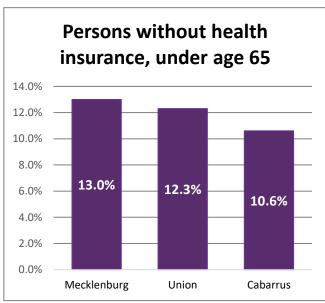
Mecklenburg County contains seven municipalities including the City of Charlotte, and the towns of Cornelius, Davidson, Huntersville, Matthews, Mint Hill and Pineville. The Primary Service Area (PSA) includes the City of Charlotte and the towns of Midland and Matthews in Mecklenburg County, the towns of Indian Trail and Monroe in Union County, and the town of Concord in Cabarrus County. 89% of the patients in the Primary Service Area (PSA) reside in Mecklenburg County. A comparison was conducted to ensure that the community assessment did not exclude medically underserved, low-income, or minority populations who live in the geographic areas from which the hospital draws its patients. A comparison of race/ethnicity, median income, educational attainment, persons in poverty, and foreign born individuals is outlined on the following page. The following chart data is inclusive of sources from 2018 and 2019 census data.

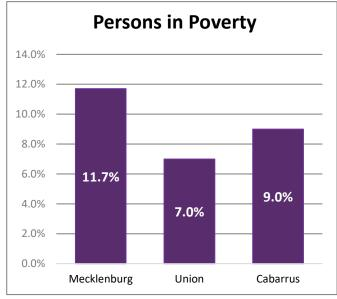






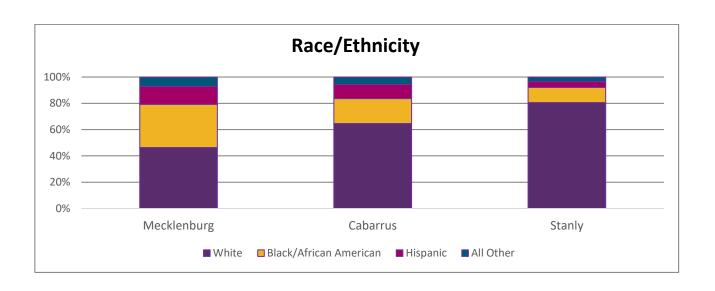


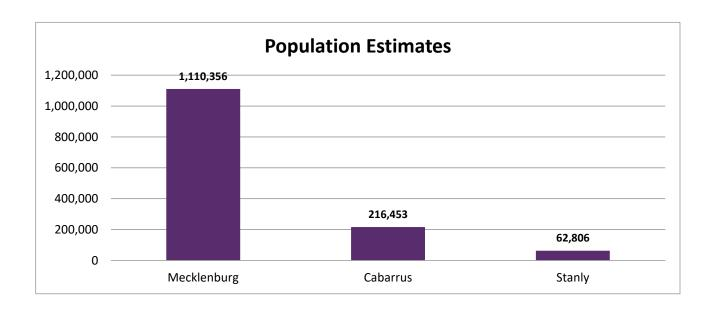




## **Secondary Service Area**

The Secondary Service Area for Novant Health Mint Hill Medical Center covers a three-county radius, including: Mecklenburg, Cabarrus, and Stanly. They have the following demographic profiles:





#### Mecklenburg County Population: Demographics

Mecklenburg County has the largest population of any county in the State of North Carolina. The County includes the City of Charlotte; towns of Cornelius, Davidson, and Huntersville, (north of Charlotte); and the towns of Matthews, Mint Hill, and Pineville, (south and southeast of Charlotte). Mecklenburg County is home to just over 1,100,000 residents, making it the most populous county between Atlanta, Georgia and Washington, D.C. In fact, from 2007 to 2018, Mecklenburg County's population growth rate was 19% and expected to grow in excess of 1.5 million people by 2037.

Children and adolescents make up almost one-third (30.2%) of the population in Mecklenburg County, while seniors only make up 11.2% of the population. From 2010 to 2020, the population of Mecklenburg County has been projected to grow by 24%. North Carolina's population is projected to grow by 11% during the same time period. Over the next 15 years, it is expected that persons age 65 and older will be the fastest growing segment of Mecklenburg County's population. Non-white minorities currently make up over one-half (53.6%) of the racial demographic in Mecklenburg County. Demographic data for Mecklenburg County is outlined below.

#### Mecklenburg County Population by Race & Ethnicity (2019)

	Mecklenburg County	North Carolina
Population Estimate	1,110,356	10,488,084
Persons Under 5 Years	6.6%	5.9%
Persons Under 18 Years	23.6%	22.2%
Persons 65 Years & Over	11.2%	16.3%
Female Persons	51.9%	51.4%
White Alone	46.4%	62.8%
Black/African-American Alone	32.9%	22.2%
American Indian & Alaska Native Alone	0.8%	1.6%
Asian Alone	6.4%	3.2%
Native Hawaiian & Other Pacific Islander Alone	0.1%	0.1%
Two or More Races	2.4%	2.3%
Hispanic or Latino	13.6%	9.6%

Source: U.S. Census Bureau (2019)

https://www.census.gov/quickfacts/fact/table/mecklenburgcountynorthcarolina/PST045219

 $<sup>^{\</sup>rm 1}$  U.S. Census Bureau (2018). State & County QuickFacts.

#### Mecklenburg County Population: Health Indicators

In the 2020 County Health Rankings<sup>1</sup>, Mecklenburg County ranked 5 out of 100 counties for health outcomes. Despite a strong overall performance, there are profound racial disparities in many categories. For example, Mecklenburg County's overall child poverty rate is 2% below the North Carolina average. Segmenting the percentage by race, we find the poverty rate among African American children is 19% above that of white children. The poverty rate of Hispanic children is 28% higher than that of white children. As cited by the Leading on Opportunity Task Force<sup>2</sup>, Mecklenburg County's long history of racial and economic segregation has created sharp disparities in education, health and overall opportunity.

#### Key findings are listed below:

Length of Life	Mecklenburg	Top U.S.	North
(Ranked 6 out of 100)	County	Performers	Carolina
Years of <b>potential life lost</b> before age 75 per 100,000	5,900	5,500	7,300
population (age-adjusted, total)			
Years of Potential Life Lost Rate (African American)	8,700		
Years of Potential Life Lost Rate (Hispanic)	3,200		
Years of Potential Life Lost Rate (White)	5,000		
Social and Economic Factors	Mecklenburg	Top U.S.	North
(Ranked 15 out of 100)	County	Performers	Carolina
Percentage of children under 18 in poverty (total)	18%	11%	22%
Percentage of children under 18 in poverty (African American)	24%		
Percentage of children under 18 in poverty (Hispanic)	33%		
Percentage of children under 18 in poverty (White)	5%		
Physical Environment	Mecklenburg	Top U.S.	North
(Ranked 69 out of 100)	County	Performers	Carolina
Percentage of households with overcrowding, high costs, lack of kitchen, or lack of plumbing	18%	9%	17%

**<sup>1.</sup> Source: County Health Rankings & Roadmaps** <a href="http://www.countyhealthrankings.org/app/north-carolina/2020/rankings/mecklenburg/county/outcomes/overall/snapshot">http://www.countyhealthrankings.org/app/north-carolina/2020/rankings/mecklenburg/county/outcomes/overall/snapshot</a>

<sup>&</sup>lt;sup>2</sup> https://www.fftc.org/sites/default/files/2018-05/LeadingOnOpportunity Report.pdf

Mecklenburg County's leading cause of death in 2017 was diseases of the heart followed closely by cancer. Heart disease, cancer, and chronic lower respiratory disease have been the three leading causes of death for the last 7 years in Mecklenburg County.

Lea	Leading Causes of Death in Mecklenburg County in 2017									
Rank	Cause of Death	Number	%							
1	Cancer	1,253	20.3							
2	Diseases of heart	1,126	18.3							
3	Cerebrovascular diseases	343	5.6							
4	All other unintentional injuries	309	5.0							
5	Alzheimer's disease	290	4.7							
6	Chronic lower respiratory diseases	270	4.4							
7	Diabetes mellitus	182	3.0							
8	Nephritis, nephrotic syndrome and nephrosis	174	2.8							
9	Intentional self-harm (suicide)	116	1.9							
10	Influenza and pneumonia	115	1.9							
	All other causes (Residual)	1,983	32.1							
	Total Deaths – All Causes	6,161	100.0							

Source: NC State Center for Health Statistics

#### Mecklenburg County Population: Social Indicators

According to the U.S. Census 2018 American Community Survey, 34.8% of Mecklenburg County residents have attained a bachelor's degree or higher<sup>3</sup>. According to the U.S. Census 2013-2018 data, the median household income in Mecklenburg County is \$64,312. The poverty rate for Mecklenburg County residents continues to be lower than the North Carolina state average by 2.3%, and the poverty rate for children (ages 0-17) in Mecklenburg County, is 4.5% lower than the NC State average. The poverty rate for Mecklenburg County residents' decreases as the amount of education increases.

The Mecklenburg County unemployment rate snapshot from February 2020 is just under to the NC overall rate<sup>4</sup>. According to RWJF's County Health Rankings and Roadmaps, food insecurity is equally as prevalent in Mecklenburg County as it is in North Carolina overall. Almost half of renters in Mecklenburg County spend more than 30% of their household income on rent. Mecklenburg County residents have a slightly lower average percentage of households without access to a vehicle.

<sup>3</sup> https://factfinder.census.gov/faces/tableservices/jsf/pages/productview.xhtml?src=CF

Life expectancy varies widely in Mecklenburg County, from over 81 years in the northern and southern areas of the county, to less than 75.8 years in the "crescent" region of central Charlotte.

Unemployn Rate⁴	Unemployment Rate⁴			rity <sup>5</sup>	Renters spending more than 30% Of Household without a V Income on Rent <sup>6</sup>				
Mecklenburg County	3.4%		Mecklenburg County	15%	Mecklenburg County	44.2%		Mecklenburg County	5.3%
North Carolina	3.6%		North Carolina	15%	North Carolina	43.7%		North Carolina	5.7%

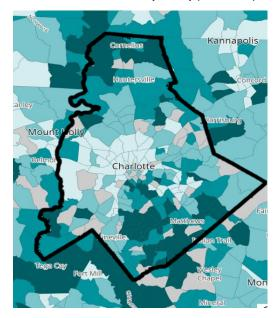
Median Household Income			Population Educa Attainment (≥ 25		Poverty Rate		
			< HS diploma/GED	10.1%	All ages (Mecklenburg County)	13.4%	
Mecklenburg County	\$61,695		HS diploma/GED	17.9%	All ages (North Carolina)	16.1%	
	\$50,320	\$50,320		Some college or associate's degree	27.9%	Children (0-17) (Mecklenburg County)	18.4%
North Carolina				Bachelor's degree	29.2%	Children (0-17)	
			≥ Graduate degree	14.9%	(North Carolina)	22.9%	

Source: U.S. Census Bureau (2018)

Over 81.0
78.5 – 81.0
75.8 – 78.5
Under 75.8
No data or data
suppressed

Source: www.communitycommons.org

Source: American Community Survey (2013-2017)



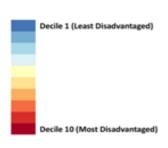
<sup>4:</sup> https://www.nccommerce.com

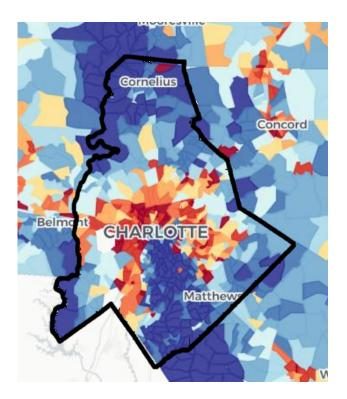
 $<sup>^{5}: \</sup>underline{http://www.county/healthrankings.org/app/north-carolina/2020/rankings/mecklenburg/county/outcomes/overall/snapshot}$ 

<sup>6:</sup> https://data.census.gov

Mecklenburg County residents display a wide range along the Area Deprivation Index (ADI). The ADI is a factor-based index which uses 17 US Census poverty, education, housing and employment indicators, including those above, to characterize census-based regions and has been correlated with a number of health outcomes including all-cause, cardiovascular, cancer and childhood mortality, and cervical cancer prevalence<sup>4</sup>.

The map below shows ADI scores from within NC that were ranked from lowest to highest, then divided into deciles (1-10). The least advantaged decile is represented by dark blue; the most disadvantaged in dark red. It's important to note the lower life expectancy census tracts overlap with the highest deprivation areas. These same deprivation areas are widely mirrored when looking at individual social factors, whether limited access to food, unemployment, limited transportation, or less than ideal housing circumstances. When segmented by race, African American residents of Mecklenburg County skew to the less advantaged side; white residents skew to more advantaged.





#### II. Assessment

The following are excerpts and findings from the 2019 Mecklenburg County Community Health Assessment. To access the full report, please visit <a href="https://www.mecknc.gov/HealthDepartment/HealthStatistics/Documents/2017-PrintableReport">https://www.mecknc.gov/HealthDepartment/HealthStatistics/Documents/2017-PrintableReport no appendix.pdf</a>

#### a) Collaborative community partners

Local Health Departments in North Carolina are required to conduct a comprehensive community health needs assessment to maintain local health department accreditation. In Mecklenburg County, the 2019 Community Health Assessment (CHA) was published following a multidisciplinary collaboration of an established Advisory Groups, which contains representatives from community organizations including Novant Health and Atrium Health. The assessment process is led and coordinated by the Epidemiology Program of the Mecklenburg County Health Department. As part of this assessment process, special attention was paid to the needs of the underserved. The process emphasized collaboration among community partners to improve the overall health of the community.

The assessment process was initiated by the Mecklenburg County Health Department (MCHD), community not-for-profits, Charlotte Mecklenburg County Schools, other city/county agencies and community members. Novant Health and Atrium Healthcare System were also invited to participate in the process. To ensure input from public health professionals, leaders of medically underserved communities, and persons with broad knowledge of the community, invitations were distributed to a large number of individuals and community groups (See Appendix A for a complete list of agencies that were represented on the Community Health Needs Advisory Committee. For a listing of individual participant names, see the full report at

https://www.mecknc.gov/HealthDepartment/HealthStatistics/Documents/Mecklenburg%20CHA%202019.pdf

#### b) Solicitation

The CHA steering committee in partnership with the Epidemiology program collected community input on health issues to determine the top priorities. Gathering community input on the health issues included in the assessment is an integral part of the CHA process. The three methods to collect community feedback were:

(1) The Community Health Opinion Survey: 1,793 responses

(2) Priority Setting Event: 125 attendees

(3) Priority Setting "In a Box" presentations: Nearly 300 responses

Input gathered from each of these methods was combined to determine our top health priorities. Input was solicited from persons who represent the broad interest of Mecklenburg County, NC, including Hispanics, persons living in poverty and those without a high school degree. Health priorities and data highlights were communicated in a variety of ways including social media, agency websites, and follow up with all the community groups who participated in the prioritization process.

#### c) Data collection and analysis

#### Primary data

The Community Health Opinion Survey

With guidance from the CHA Advisory Group, the MCHD Epidemiology Program developed a health opinion survey for Mecklenburg County residents. Rather than focusing on specific diseases or conditions for which secondary data is readily available, residents were asked to reflect on various issues and challenges facing their communities. Community was defined as the resident's neighborhood or place of immediate residence as opposed to the entire county.

The latter portion of the survey asked participants their opinions on the nine identified health focus areas, health concerns related to the social determinants of health and finally demographic information.

The CHA Health Opinion Survey was available to Mecklenburg County residents only. The survey was open for responses from June 2017 to November 2017. Surveys were administered electronically through Qualtrics® and in paper copy in both English and Spanish languages.

The sampling method used for this survey was convenience sampling, which is an inexpensive and quick way to collect data. Links to the online survey were sent via email to elected officials of the county, city and towns; heads of city neighborhood associations; city and county employees, and through various contact lists. The survey link was also posted on the health department website and the Mecklenburg County Facebook page. All recipients of the email were encouraged to share the link among their own contacts.

A targeted distribution of paper copies was used to reach areas of the population that may not have access to a computer. Paper copies were distributed at the following locations: Care Ring, Charlotte Community Health Clinic, Bethesda Health Center, Salvation Army Center of Hope, the Rosa Parks Farmers Market, and various churches throughout the county. Participants surveyed accurately represented the demographic population of Mecklenburg County:

Demographic Category	2017 Survey I	County Population (ACS 2017)	
	Number	Percent	Percent
Gender			
Male	388	23.3	48.1
Female	1,273	76.3	51.9
Other	8	0.5	0.0
Race/Ethnicity			
White/Caucasian	799	48.5	47.0
African American/Black	583	35.4	32.8
Asian	46	2.8	6.1
American Indian/Alaskan Native	10	0.6	0.8
Native Hawaiian/Pacific Islander	6	0.4	0.1
Hispanic or Latino Origin	282	16.9	13.3
Two or More Races	60	3.6	2.4
Other Race	145	8.8	N/A
Age			
Under 18	15	0.9	24.4
18-24	72	4.3	9.1
25-44	585	34.7	31.8
45-64	633	37.6	24.4
65-84	334	19.8	9.2
85+	45	2.7	1.1
Annual Household Income			
\$0-\$19,999	353	22.9	12.2
\$20,000-29,999	192	12.5	8.3
\$30,000-\$44,999	199	12.9	13.5
\$45,000-\$64,999	203	13.2	N/A
\$65,000-\$90,000	193	12.5	N/A
More than \$90,000	400	26.0	N/A

Areas identified as gaps in the quantitative data sampling included an underrepresentation in males and the Asian population. Also, the Race/Ethnicity percentages totaled more than 100% due to the fact that respondents were allowed to choose more than one category. The response from individuals in the annual household income category of \$0-\$19,999 was 22.9% which was almost double the county population.

#### Secondary data

Along with the outlined primary data, secondary data was collected from other sources, updated in 2019 and reviewed. Health data was gathered and analyzed from the following sources:

- Atrium Health Trauma Center
- Behavioral Risk Factor Surveillance Survey (BRFSS)
- Charlotte Mecklenburg Police Department (CMPD)
- Mecklenburg County
- Department of Social Services (DSS)
- Geographic Information Systems (GIS)
- Land Use & Environmental Services Agency (LUESA)
- North Carolina Electronic Disease Surveillance System (NCEDSS)
- North Carolina Department of Health & Human Services (NC DHHS)
- Communicable Disease Program •HIV/STD Prevention and Care
- State Center for Health Statistics •Vital Statistics
- North Carolina Disease Event Tracking & Epidemiologic Collection Tool (NC DETECT)
- North Carolina Department of Transportation (NC DOT)
- Youth Drug Survey (YDS)
- Youth Risk Behavior Survey (YRBS)
- US Census, American Community Survey

#### III. Identification & Prioritization of Health Needs

#### a) Identified Significant Health Needs

The nine topic areas included in the 2017 CHA were selected and validated using a survey tool that was administered to community leaders and representatives of key health agencies in the county. The surveyin cluded 15 health topics for consideration and asked respondents to rank the issues in order of importance. The top nine issues identified were the same nine issues included in the 2013 CHA and are as follows:

1. Access to Care

2. Chronic Disease Prevention 7

3. Environmental Health

4. Healthy Pregnancy

5. HIV and STDs

6. Injury

7. Mental Health

8. Substance Use Disorder

9. Violence Prevention

While the categories remained the same as those in the 2013 assessment, the steering committee recommended changing terms used to describe each category to be more descriptive. Those changes are as follows:

Responsible Sexual Behavior→HIV & STDs

Maternal & Child Health→Healthy Pregnancy
Substance Abuse→Substance Use Disorder

Health disparities and social determinants of health are not addressed as separate categories but rather are incorporated within the analysis of each of the nine topic areas.

Residents were asked to describe their community in terms of six categories: access to health care, community living, senior living, economic opportunity, safety, and support for those in need. Residents utilized a five-point Likert Scale to express how much they agreed or disagreed with a particular statement. For purposes of this report, neutral responses were excluded.

In general, residents had highly favorable opinions on most issues. Nearly 1 in 5 residents rated health care access, senior living, economic opportunity and providing support for those in need as issues for their community, (scored as disagree or strongly disagree).

## b) Analysis and Prioritization

Steering committee members gave a brief 15-minute presentation on the CHA process and the nine health topics included and asked meeting participants to select the top 4 issues they thought needed to be addressed. Nearly 300 community members participated in the Priority Setting "In a Box" events.

Community groups who participated in these events included:

- Generation Nation
- On the Table CLT, Mecklenburg County
- Public Health Lunch & Learns
- Black Treatment AIDS Network (BTAN)
- Leadership Charlotte
- Safe Kids parent meeting
- Parenting classes
- Head Start family class
- YMCA older adult education class
- Kohl's staff meeting
- Atrium Health Emergency Medicine

#### **Recommended Prioritized Health Outcomes**

Input from all three prioritization methods were combined to arrive at the final list of priorities for Mecklenburg County.

The nine health issues ranked in order of priority are:

- 1. Mental Health
- 2. Access to care
- 3. Chronic Disease Prevention
- 4. Violence Prevention

- 5. Substance Use Disorder
- 6. Healthy Environment
- 7. HIV & STD Prevention
- 8. Healthy Pregnancy
- 9. Injury Prevention

Action Plans were created for the top four prioritized health needs: mental health, access to care, chronic disease prevention and violence prevention.

#### Facility prioritization

In addition to the community rankings, Novant Health Mint Hill Medical Center reviewed the top five diagnosis codes for inpatient and outpatient hospital emergency room visits year-to-date July-April 2020.

# Novant Health Mint Hill Medical Center Emergency Department Top 5 Diagnoses YTD July 2019 - April 2020

Inpatient		Outpatient		
Diagnosis	Volume	Diagnosis	Volume	
Septicemia or severe sepsis w/o MV greater than 96 hours w/ MCC	871	Other digestive system diagnosis w/ CC	394	
Septicemia or severe sepsis w/o MV greater than 96 hours w/o MCC	872	Esophagitis gastroent and misc. digest disorders w/o MCC	392	
Cellulitis w/o MCC	603	G.I. Hemorrhage w/ CC	378	
Esophagitis gastroent and misc. digest disorders w/o MCC	392	Simple pneumonia and pleurisy w/ CC	194	
Pulmonary edema and respiratory failure	189	Transient ischemia w/o thrombolytic	069	

A review of the hospital emergency room visits indicated that many of the top inpatient diagnosis codes are correlated with lack of access to care and necessary resources, education and knowledge related to improving and maintaining optimal physical health. Upon analysis of the outpatient diagnosis codes, it was apparent that many of the patients seen had symptoms that could be related to a number of chronic conditions, including (but not limited to) heart disease, sepsis, G.I. due to substance use disorders, chronic stress and chronic issues related to lack of access and prior relationships with healthcare professionals and resources.

Upon a comprehensive review of the community's recommended priorities and NHMHMC's ED top 5 diagnosis codes, the Novant Health Mint Hill Medical Center leadership team and Board of Trustees evaluated this information based on the scope, severity, health disparities associated with the need, and the estimated feasibility and effectiveness of possible interventions. Through this thorough evaluation, the team agreed on the following top two significant health priorities for Novant Health Mint Hill Medical Center:

- 1. Access to Care
- 2. Mental Health, substance use disorder

# IV. Addressing needs

Novant Health Mint Hill Medical Center is diligently working to address each of the identified areas of need through resource allocation and support of the following programs:

<u>Identified</u> Priority	<u>Program</u>	Action:	<u>Intended</u> Outcome:
Mental Health –	Mental Health	Provide	Awareness of
Substance use	TIC/Resiliency	information and	the impact of
disorder	Training and	train individuals	trauma and
disorder	Screenings	from various	provision of
	Screenings	sectors	tools/skills to
	Substance Use	including the	build resiliency
	recovery and	nonprofit, and	bulla resiliericy
	prevention	faith	Awareness of
	prevention	community	ways to access
		community	resources and
		Dovolon	
		Develop database of	increased number of
			individuals
		regional	
		resources for	connected to
		appropriate	appropriate
		behavioral	treatment and
		health and	services within
		SDOH referrals	the community
Access to care	Wellness	Provide general	Increased
	Education	and in-depth	number of
		knowledge of	community
		access points	stakeholders
		throughout the	connected to a
		community for	primary medical
		care	home and
			appropriate
		Mobile and	care
		digital	
		healthcare	
		options to	
		reach the rural	
		populations and	
		provide both	
		education and	

	assistance to	
	those in need	

In addition to the programs and services offered to the community through Novant Health Mint Hill Medical Center, there are several existing community assets available throughout the Mecklenburg County community that have additional programs and resources tailored to meet all of the identified health needs. The following is a list of those existing community assets:

Health Needs	Local Community Resources Addressing Needs
- Access to Care	Carolinas CARE Partnership
- Chronic Disease	Camino Community Center
- HIV and STD Prevention	Cardinal Innovations Healthcare
- Healthy Pregnancy	CW Williams Health Center
- Mental Health	Charlotte Community Health Clinic
- Substance Use Disorder	Care Ring
	Charlotte Mecklenburg Drug Free Coalition
	CMC Biddle Point
	CMC Elizabeth Family Practice
	CMC Meyers Park
	CMC North Park
	CREW (Community Resources for Empowerment & Wellness)
	Matthews Free Medical Clinic
	Mecklenburg County Health Department
	MedLink of Mecklenburg
	NC MedAssist
	Lake Norman Community Health clinic
	<ul> <li>Physicians Reach Out (administered by Care Ring)</li> </ul>
	Project 658/Smith Family Wellness
	• RAIN
	Shelter Health Services

- Healthy Environment	Children's Alliance
- Injury Prevention	Community Domestic Violence Review Team
- Violence Prevention	Community Child Fatality Prevention and Protection
	Team
	City of Charlotte Sustainability Office
	Mecklenburg Adult Protective Services
	Mecklenburg Child Protective Services
	<ul> <li>Mecklenburg County Community Support Services (CSS)</li> </ul>
	New Options for Violent Actions (NOVA)
	Safe Alliance

For a full list of community resources, visit <a href="https://www.novanthealth.org/mycommunity">www.novanthealth.org/mycommunity</a>.

Mint Hill Medical Center is a brand new facility. Therefore, this is its inaugural CHNA.

Appendix A: Advisory group agencies for 2017 Mecklenburg County CHA

Steering Committee for Mecklenburg County CHA	
Agency	
Atrium Health	
Centralina Area Agency on Aging	
Mecklenburg County Park & Recreation	
Mecklenburg County Public Health	
Novant Health	
UNC Charlotte	

For a full list of agencies involved in priority setting event, including those representing underserved, low-income, and minority populations; and governmental public health please visit <a href="https://www.mecknc.gov/HealthDepartment/HealthStatistics/Documents/Mecklenburg%20CHA%20201">https://www.mecknc.gov/HealthDepartment/HealthStatistics/Documents/Mecklenburg%20CHA%20201</a> <a href="https://www.mecknc.gov/HealthDepartment/HealthStatistics/Documents/Mecklenburg%20CHA%20201">https://www.mecknc.gov/HealthDepartment/HealthStatistics/Documents/Mecklenburg%20CHA%20201</a> <a href="https://www.mecknc.gov/HealthDepartment/HealthStatistics/Documents/Mecklenburg%20CHA%20201">https://www.mecknc.gov/HealthDepartment/HealthStatistics/Documents/Mecklenburg%20CHA%20201</a>